GAMING DESK WITH RGB LEDS

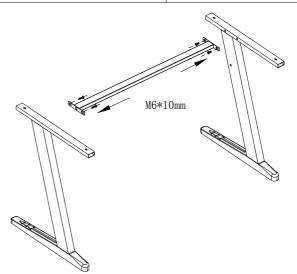
Installation Guide

Model No.:XC4316

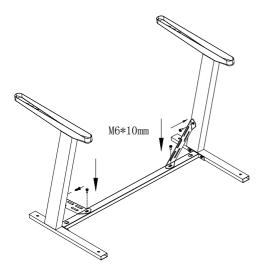
~	M6 (1PCS)	1PCS	(Fail)	2PCS	-annin	M4*5PCS
9m	M6*10(8PCS)	M6*30(4PCS)		1PCS		1PCS



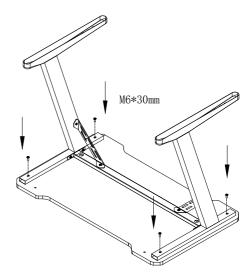
1.Put the single foot



2. The single foot is connected with the tie rod with screws



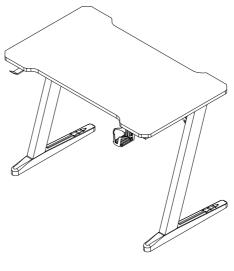
3. The shelf is upside down



4. The shelf is turned upside down to connect with the pane



5.Installation the cup holder and headphone hook



6.Installation is complete

Distributed by: Electus Distribution Pty. Ltd. 320 Victoria Rd, Rydalmere NSW 2116 Australia

www.electusdistribution.com.au

Made in China